# FIVE-YEAR CAPITAL PLAN



1 fr

october 2023

US 183



# Table of Contents

CENTRAL TEXAS ROADYWAY SYSTEM MAP	
INTRODUCTION	
THE CTRMA STRATEGIC PLAN	
OVERVIEW OF CAPITAL PLANNING PROCESS	
DESCRIPTION OF CATEGORIES	
FUNDING SOURCES	
CAPITAL BY DEPARTMENT	
ADMINISTRATION	
OPERATIONS	
INFORMATION TECHNOLOGY	
ENGINEERING	



## CENTRAL TEXAS ROADYWAY SYSTEM MAP





## **INTRODUCTION**

The Central Texas Regional Mobility Authority (CTRMA or Mobility Authority) was established by Travis and Williamson Counties in 2002 as the state's first regional mobility authority. The agency operates under Chapter 370, Regional Mobility Authorities, of the Texas Transportation Code, representing the Texas Legislature's vision to allow local communities greater flexibility in meeting their transportation needs. Our mission is to develop, deliver, operate, and maintain safe, high-quality roadways and related transportation solutions.

The Central Texas Regional Mobility Authority Five-Year Capital Plan (CTRMA Capital Plan) is developed to plan for the maintenance, renewal, improvement and/or replacement of capital assets. The CTRMA System (System) facilities are the 183A Turnpike Project (Phases I, II and III); the 290E Project (Phases I, II and III); the 183 South Project; the SH 71 Express Project, the 183 North Mobility Project and the SH 45 Southwest Project. The 183A Turnpike Project (Phases I and II), the 290E Project (Phases I, II and III), the 290E Project (Phases I, II and III), the 183 South Project, the SH 71 Express Project, the SH 71 Express Project, the SH 71 Express Project and the SH 45 Southwest Project are all currently in operation. Both the 183A Phase III Project and the 183 North Mobility Project are under construction. The CTRMA operates and maintains the MoPac Express Lanes (MoPac) currently in operation. However, MoPac is not part of the System.

The CTRMA Capital Plan includes current year estimated expenditures approved through the annual budget process and estimates for the four subsequent years to be used as a tool for planning purposes only. The subsequent years are re-evaluated, updated and/or extended as part of the annual budget process, subject to the prevailing priorities of the Board and fiscal constraints. As a multi-year planning tool, the CTRMA Capital Plan is comprised of projects continued from previous years, projects being initiated in the current year, and those with the potential to be pursued within the next five years.

The CTRMA Capital Plan is adopted annually by the CTRMA Board of Directors as a planning tool to provide a perspective on prospective capital requirements going forward. Only the projects identified in the first year of the capital plan have been formally approved and funded by the Board action through the annual budget process. <u>The projects in the subsequent four years of the CTRMA Capital Plan and projected expenditures are subject to future deliberation by the Board and do not constitute a commitment by the Mobility Authority to approve or fund such projects.</u>



# THE CTRMA STRATEGIC PLAN

The CTRMA Strategic Plan (see graphic below) serves as the guiding document in the operation of the CTRMA, providing a roadmap to help assure alignment with our mission to "implement innovative, multi-modal transportation solutions that reduce congestion and create transportation choices that enhance quality of life and economic vitality."

COLLABORATION Transportation and related resources are limited in our region, so it is critical that we work effectively in partnership with TEWARDSHID others. To protect the quality of life for Central Texans and maximize the use of resources, we prioritize a collaborative, regional We know that approach to working with other The growth of we have been regional transportation Central Texas demands entrusted with people's partners to deliver our innovation. To continue to time, money, and even work efficiently and provide reliable transportation lives, as well as the region's effectively. options that meet ever-changing precious environmental and needs, we must be open and nimble related assets, and accordingly to any innovation that can advance we take very seriously our our outcomes for the Central responsibility to steward well C O R E Texas public. 5 all of the resources that go into VALUES or are affected by our work. All people of Central Texas are at Safety is woven into the fabric of the center of everything we do and everything we do at CTRMA. All plans, we know they count on the roads and policies, protocols, implementations, etc. services we manage. We strive to always have safety at their core, helping to deliver on their high expectations. We ensure we deliver safe and reliable work hard to make every customer transportation options for the interaction supportive, informative people of Central Texas. and positive. We are committed SAFETY to being the trusted provider SERVIC that our region deserves.



# OVERVIEW OF CAPITAL PLANNING PROCESS

As represented on the prior page, the Board's strategic values and goals are the guidance for decision making, for both operational and capital needs, to allocate limited resources to accomplish the Authority's objectives. In conjunction with the annual budgeting process, capital planning starts with an internal prioritization of needs by the departments, ranking requests in three categories:

- 1. Absolutely essential to maintain the integrity of the enterprise,
- 2. Enhancements that would facilitate operations, processes, and/or driver satisfaction, and
- 3. Improvements that would yield future benefits if affordable (not a critical need now).

Capital requests are then presented and discussed during annual budget deliberations between the department directors, administration, and finance department. Funding parameters are established, and recommendations formulated within those constraints and in conjunction with the workplans of the departments. Funding for the projects recommended in the first year of the capital plan is allocated in the proposed budget that is presented to the Board for their consideration. The first year recommended projects of the five-year capital plan constitute the capital budget for the upcoming fiscal year.

The five-year capital plan is considered for adoption by the Board typically at the same time as the operating budget. The capital planning process commences in the spring of each year, usually March, when project additions, deletions, reprioritization, and deferral decisions and recommendations are again deliberated upon to start the cycle.

# DESCRIPTION OF CATEGORIES

Capital Additions - new projects or equipment not currently a component of the System or MoPac

Renewal and Replacement – projects that will refurbish or replace existing System or MoPac capital components

Capital Improvement Projects - major new construction of roadways



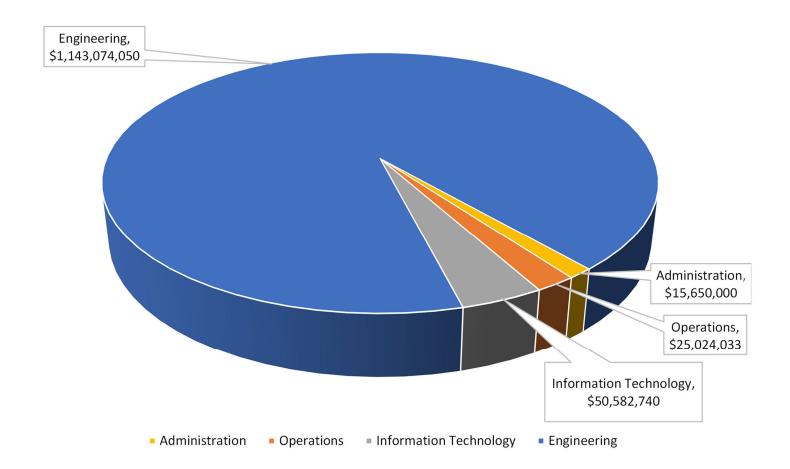
# FUNDING SOURCES

The primary funding source for projects in the annual capital budget are net revenues remaining after the payment of operating and maintenance expenses, debt service payments, and any reserves required for payment of debt service. Net revenues are deposited monthly into the Authority's General Fund and capital projects are then expensed from the General Fund or the Renewal and Replacement Fund, depending on their classification.

For capital improvement projects, which are typically the major roadway construction projects, funding is typically provided through capital markets financing in the form of long-term municipal bonds and short-term notes. Once the project is complete and the short-term note proceeds have been expended, upon maturity of the notes, long-term financing for some roadways is provided through U.S. Department of Transportation (USDOT) loans via the Transportation Infrastructure Finance and Innovation Act (TIFIA) loan program. Projects in this category may also be financed by the Authority's General Fund.



# FIVE-YEAR CAPITAL FORECAST BY DEPARTMENT



### Five-Year Capital Plan Priority Rank #1

Administration Department											
Project Title	Sum of T	otal Project Cost	2024	2025		2026	2027		2028		
Purchase Property for CTRMA Office	\$	15,000,000.00	\$ 15,000,000.00 \$	-	\$	-	\$-	\$	-		
Enterprise Resource Planning System	\$	650,000.00	\$ 650,000.00 \$	-	\$	-	\$-	\$	-		
Grand Total	\$	15,650,000.00	\$ 15,650,000.00 \$	-	\$	-	\$-	\$	-		

	Operations Department												
Project Title	Sum of	Total Project Cost		2024		2025		2026		2027		2028	
Pay-By-Mail Implementation	\$	2,000,000.00	\$	-	\$	1,200,000.00	\$	800,000.00	\$	-	\$	-	
Pay-By-Mail Procurement	\$	1,000,000.00	\$	300,000.00	\$	700,000.00	\$	-	\$	-	\$	-	
Safety Technology - Automated Incident Detection Cameras	\$	4,776,866.49	\$	4,776,900.00	\$	-	\$	-	\$	-	\$	-	
Toll Violation Mitigation - Automated License Plate Reader (ALPR) Technology	\$	3,238,188.24	\$	3,238,200.00	\$	-	\$	-	\$	-	\$	-	
Grand Total	\$	11,015,054.73	\$	8,315,100.00	\$	1,900,000.00	\$	800,000.00	\$	-	\$	-	

Information Technology Department												
Project Title	Sum of	Total Project Cost		2024		2025		2026		2027		2028
Toll System Replacement	\$	46,072,032.76	\$	27,533,200.00	\$	7,104,975.15	\$	1,433,857.61	\$	-		\$ 10,000,000.00
Kapsch Central Host Upgrades	\$	1,000,000.00	\$	1,000,000.00	\$	-	\$	-	\$	-		\$-
DPS Enh-Release 5	\$	1,154,000.00	\$	1,154,000.00	\$	-	\$	-	\$	-		\$-
Grand Total	\$	48,226,032.76	\$	29,687,200.00	\$	7,104,975.15	\$	1,433,857.61	\$	-		\$ 10,000,000.00

Engineering Department												
Project Title	Sum of	<b>Total Project Cost</b>		2024		2025		2026		2027		2028
183A Added Capacity (Design)	\$	27,000,000.00	\$	8,714,000.00	\$	8,714,000.00	\$	8,714,000.00	\$	858,000.00	\$	-
183A Phase II Small Sign Replacement	\$	1,518,000.00	\$	637,184.57	\$	-	\$	-	\$	-	\$	-
290E Maintenance Yard Expansion	\$	85,000.00	\$	85,000.00	\$	-	\$	-	\$	-	\$	-
290E Maintenance Yard Pond Expansion	\$	35,000.00	\$	35,000.00	\$	-	\$	-	\$	-	\$	-
290E PH IV (Design - Full Build - Schematic/Environmental)	\$	50,000,000.00	\$	-	\$	16,600,000.00	\$	16,600,000.00	\$	16,800,000.00	\$	-
Barton Skyway Development + Construction	\$	10,107,058.93	\$	5,300,000.00	\$	-	\$	-	\$	-	\$	-
CTB Delineator - 100' Spacing, 290@183, 290@130, 183@71, 71@130, 45SW@MoPac	\$	62,700.00	\$	62,700.00	\$	-	\$	-	\$	-	\$	-
CTB Delineator - 100' Spacing, 45SW	\$	15,200.00	\$	15,200.00	\$	-	\$	-	\$	-	\$	-
CTB Delineator - 100' Spacing, MoPac EL, North of FM 2222	\$	37,150.00	\$	37,150.00	\$	-	\$	-	\$	-	\$	-
CTB Delineator - 100' Spacing, MoPac EL, South of FM 2222	\$	32,350.00	\$	32,350.00	\$	-	\$	-	\$	-	\$	-
Maintenance Yard Improvement Support + Add'tl Site Investigations	\$	800,000.00	\$	800,000.00	\$	-	\$	-	\$	-	\$	-
MBGF Improvements - Project #2	\$	3,000,000.00	\$	3,000,000.00	\$	-	\$	-	\$	-	\$	-
MoPac PFC - Flexible Pavement w/Delineator Replacement	\$	11,390,000.00	\$	-	\$	-	\$	11,390,000.00	\$	-	\$	-
MoPac PFC Fog Seal and Surface Repair	\$	1,800,000.00	\$	1,800,000.00	\$	-	\$	-	\$	-	\$	-
Snow Equipment	\$	35,000.00	\$	35,000.00	\$	-	\$	-	\$	-	\$	-
Wall Monitoring - System Wide	\$	300,000.00	\$	300,000.00	\$	-	\$	-	\$	-	\$	-
Grand Total	\$	106,217,458.93	\$	20,853,584.57	\$	25,314,000.00	\$	36,704,000.00	\$	17,658,000.00	\$	-

	Sum of	Total Project Cost	2024	2025	2026	2027	2028
Total All Departments - Rank #1	\$	181,108,546.42	\$ 74,505,884.57	\$ 34,318,975.15	\$ 38,937,857.61	\$ 17,658,000.00	\$ 10,000,000.00

## Five-Year Capital Plan Priority Rank #2

	Administration Depar	tment				
Row Labels	Sum of Total Project Cost	2024	2025	2026	2027	2028
Grand Total						

Operations Department												
Project Title	Sum o	f Total Project Cost		2024		2025		2026		2027		2028
Roadway Traveler Communications - 183A Phase I & II Dynamic Message Signs	\$	1,871,087.10 \$	\$	-	\$	1,871,087.10	\$	-	\$	-	\$	-
Roadway Traveler Communications - MoPac Single Line DMS (6 Locations)	\$	1,660,777.65 \$	\$	-	\$	1,660,777.65	\$	-	\$	-	\$	-
Safety Technology - Lane Violation Detection	\$	1,588,124.06 \$	\$	-	\$	1,588,124.06	\$	-	\$	-	\$	-
TIM Center Expansion and Technology	\$	6,760,000.00 \$	\$6	6,760,000.00	\$	-	\$	-	\$	-	\$	-
Grand Total	\$	11,879,988.81 \$	\$ <del>(</del>	6,760,000.00	\$	5,119,988.81	\$	-	\$	-	\$	-

Information Technology Department											
Project Title	Sum of To	otal Project Cost	2024		2025	2026	20	027		2028	
Kapsch Mopac Upgrades	\$	300,000.00 \$	-	\$	300,000.00 \$	-	\$	-	\$	-	
Grand Total	\$	300,000.00 \$	-	\$	300,000.00 \$	-	\$	-	\$	-	

		Engineering Depa	rtm	ent				
Project Title	Sum of	Total Project Cost		2024	2025	2026	2027	2028
183A Added Capacity (Construction)	\$	142,000,000.00	\$	-	\$ -	\$ -	\$ 47,249,800.00	\$ 62,999,733.33
290E Added Capacity	\$	94,000,000.00	\$	-	\$ -	\$ 8,367,450.00	\$ 8,367,450.00	\$ 25,811,500.00
290E Large & Small Sign Replacement	\$	3,850,000.00	\$	-	\$ 3,850,000.00	\$ -	\$ -	\$ -
Maintenance Vehicle (1)	\$	65,000.00	\$	-	\$ 65,000.00	\$ -	\$ -	\$ -
Maintenance Yard Site Acquisition (ROW Purchase)	\$	4,400,000.00	\$	-	\$ 4,400,000.00	\$ -	\$ -	\$ -
Slab Stabilization for 183N	\$	300,000.00	\$	-	\$ -	\$ 150,000.00	\$ 150,000.00	\$ -
Slab Stabilization for 183S	\$	102,532.00	\$	-	\$ 102,532.00	\$ -	\$ -	\$ -
Slab Stabilization for 290E	\$	1,000,000.00	\$	-	\$ 500,000.00	\$ 250,000.00	\$ 250,000.00	\$ -
MoPac South (D/B Construction)	\$	1,000,000,000.00	\$	-	\$ -	\$ 195,200,000.00	\$ 195,200,000.00	\$ 195,200,000.00
290E PH IV (Construction - Full Build)	\$	1,500,000,000.00	\$	-	\$ -	\$ -	\$ -	\$ 250,000,000.00
Grand Total	\$	2,745,717,532.00	\$	-	\$ 8,917,532.00	\$ 203,967,450.00	\$ 251,217,250.00	\$ 534,011,233.33

	Sum o	of Total Project Cost	2024	2025	2026	2027	2028
Total All Departments - Rank #2	\$	2,757,897,520.81	\$ 6,760,000.00	\$ 14,337,520.81	\$ 203,967,450.00	\$ 251,217,250.00	\$ 534,011,233.33

# Five-Year Capital Plan Priority Rank #3

	Administration	Department				
Row Labels	Sum of Total Project Cost	2024	2025	2026	2027	2028
Grand Total						

Operations Department												
Project Title	Sum of To	otal Project Cost	2024		2025		2026		2027		2028	
Safety Technology - Wrong Way Driving MIP (6 Locations)	\$	2,128,944.52 \$		-	\$ 2,128,94	4.52 \$	-	\$	-	\$		-
Grand Total	\$	2,128,944.52 \$		-	\$ 2,128,94	4.52 \$	-	\$	-	\$		-

		Information Tec	hno	ology Departm	nent	t			
Project Title	Sum of	Total Project Cost		2024		2025	2026	2027	2028
Roadway Traveler Communications - roadside units 183N	\$	439,843.55	\$	-	\$	-	\$ 439,843.55	\$ -	\$ -
Roadway Traveler Communications - roadside units 183S	\$	733,444.18	\$	-	\$	733,444.18	\$ -	\$ -	\$ -
Roadway Traveler Communications - roadside units 290E	\$	627,732.01	\$	-	\$	627,732.01	\$ -	\$ -	\$ -
Roadway Traveler Communications - roadside units 71E	\$	20,049.90	\$	-	\$	20,049.90	\$ -	\$ -	\$ -
Roadway Traveler Communications - Roadside Units MIP	\$	235,638.00	\$	-	\$	235,638.00	\$ -	\$ -	\$ -
Grand Total	\$	2,056,707.64	\$	-	\$	1,616,864.09	\$ 439,843.55	\$ -	\$ -

		Engineeri	ng D	Department							
Project Title	Sum of	Sum of Total Project Cost		2024		2025	2026			2027	2028
Bliss Spillar Drainage	\$	840,000.00	\$	-	\$	840,000.00	\$	-	\$	-	\$ -
Escarpment Turnaround	\$	1,120,000.00	\$	-	\$	1,120,000.00	\$	-	\$	-	\$ -
SB Windsor Exit Ramp	\$	440,000.00	\$	-	\$	-	\$	-	\$	440,000.00	\$ -
SH 71 TOM- Flexible Pavement	\$	2,900,000.00	\$	-	\$	-	\$	2,900,000.00	\$	-	\$ -
System-wide ITS SUE Investigations	\$	2,760,000.00	\$	-	\$	2,760,000.00	\$	-	\$	-	\$ -
Truss Bridge Aesthetics & Lighting (Montopolis Bridge)	\$	7,166,000.00	\$	-	\$	-	\$	-	\$	-	\$ 7,166,000.00
Trails - SUP/Sidewalk	\$	20,000,000.00	\$	-	\$	5,000,000.00	\$	5,000,000.00	\$	5,000,000.00	\$ 5,000,000.00
Grand Total	\$	35,226,000.00	\$	-	\$	9,720,000.00	\$	7,900,000.00	\$	5,440,000.00	\$ 12,166,000.00

	Sum of T	otal Project Cost	2024	2025	2026		2027	2028
Total All Departments - Rank #3	\$	39,411,652.16 \$	-	\$ 13,465,808.61	\$ 8,339,843.5	5\$	5,440,000.00	\$ 12,166,000.00





## ADMINISTRATION

The primary role of the Administration Department is to manage the agency, its departments, programs, and projects in alignment with the Strategic Plan. The Agency's mobility innovation efforts and general support for the Board of Directors is also included in this Department.

With the complexity of the Mobility Authority's roadway toll and technology systems, it is imperative that the toll and roadway systems have the capacity to effectively support both our existing and future facilities. Significant effort will be focused on the modernization of the toll and roadway technology systems and to deploy innovative mobility technologies. This is all part of an ongoing effort to maximize the safety and efficiency of our roadways using technology, to find new ways to communicate with our customers and key stakeholders, and to provide timely and relevant information needed for customers to make effective travel decisions.

#### Strategic Goals

- Maintain and enhance our strategic partnerships to advance the common goals we share with our regional partner agencies
- Build, operate and maintain toll and non-toll roads that reduce congestion and connect our region in innovative and safe ways
- Make targeted investments in other transportation solutions that connect to our system and enhance quality of life

# Five-Year Capital Plan Administration Department

			<b>Priority Rank</b>	#1					
Project Title	Sum of	Total Project Cost	2024		2025	2026	2027		2028
Purchase Property for CTRMA Office	\$	15,000,000.00	\$ 15,000,000.00	\$	-	\$ -	\$	- \$	-
Enterprise Resource Planning System	\$	650,000.00	\$ 650,000.00	\$	-	\$ -	\$	- \$	-
Grand Total	\$	15,650,000.00	\$ 15,650,000.00	\$	-	\$ -	\$ •	- \$	-
			<b>Priority Rank</b>	#2					
Project Title	Sum of	Total Project Cost	2024		2025	2026	2027		2028

		<b>Priority Rank</b>	#3			
Project Title	Sum of Total Project Cost	2024	2025	2026	2027	2028
Grand Total						

	Sum of T	otal Project Cost	2024	2025	2026	2027	2028
ADM Total All Ranks	\$	15,650,000.00	\$ 15,650,000.00	\$ -	\$ -	\$ -	\$ -

**Grand Total** 

Project ID:	034	Budget Fiscal Year (FY):		
Project Title:	Purchase Property for CTRMA Office	Roadway Impacted:	SYST	EM
Fund: Department:	General Administration	Total Project Cost:	\$	15,000,000.00

**Description:** Locate and purchase site for CTRMA corporate offices with existing building or build to suit

#### Strategic Plan Alignment: Stewardship

#### Project Forecast

Year (FY)		Forecast
2024	\$	15,000,000.00
2025	\$	-
2026	\$	-
2027	\$	-
2028	\$	-
	\$	15,000,000.00
Impact to Future Operating Budget (Y/N)	FTE Needec	I (Y/N)
Yes	No	

Project ID: Project Title:		Budget Fiscal Year (FY): Roadway Impacted:	2024 SYSTEM	
Fund: Department:	General Administration	Total Project Cost:	\$	650,000.00

**Description:** Finance to procure an Enterprise Resource Planning System

#### Strategic Plan Alignment: Innovation

#### Project Forecast

Year (FY)		Forecast
2024	\$	650,000.00
2025	\$	-
2026	\$	-
2027	\$	-
2028	\$	-
	\$	650,000.00
Impact to Future Operating Budget (Y/N)	FTE Needed (Y/N)	
Yes	No	





## **OPERATIONS**

The Operations Department supports the Mobility Authority's regional mobility, economic vitality, sustainability, and innovation strategic goals. The Operations Department is responsible for all aspects of revenue collection, customer service and traffic & incident management. The Operations Department serves its internal and external customers through the provision of the following core services:

- Customer Care. Ensure a quality experience for the Mobility Authority's customers. Solve complex customer service issues. Implement efficient solutions that promote self-service and increase efficiency.
- Toll Collection. Oversee the daily operation of collecting toll revenue. Monitor transaction reconciliation revenue metrics. Identify and implement opportunities for collecting revenue earlier and more often.
- Traffic & Incident Management. Coordinate the resources of partner agencies and private sector companies to detect, respond to, and clear traffic incidents as well as debris removal as quickly as possible to reduce the impacts of incidents on safety and congestion.
- Traveler Communication. Alert approaching vehicles to problem areas by updating social media and on road messaging tools to better inform drivers. Provide information regarding alternate routes for vehicles, alleviating the effects of bottlenecks or incidents.
- Violation Enforcement. Oversee the Mobility Authority's violation enforcement program to mitigate revenue leakage and protect our stakeholder's investment.

The predominant themes of the Operations Department's FY 2024 budget are to increase revenue through improved pre-paid account penetration and collections in the first 60 days of the Pay by Mail lifecycle; mitigate leakage; and improve our customer service experience. Activities this fiscal year will center around implementing new customer service features; deploying messages outlining the benefits of pre-paid account payment mechanisms; enforcing toll evasion remedies; communicating up to date and accurate travel information to stakeholders through various channels; evaluating options for our Pay by Mail program; and supporting regional and national interoperability efforts.

#### Strategic Goals

- Make targeted investments in other transportation solutions that connect to our system and enhance quality of life
- Implement financial strategy and policies that prioritize long-term system health and growth, a decreased reliance on debt, and good financial stewardship
- Maintain and enhance our strategic partnerships to advance the common goals we share with our regional partner agencies

## Five-Year Capital Plan Operations Department

		Priority Rank #1					
Project Title	Sum of	Total Project Cost	2024	2025	2026	2027	2028
Pay-By-Mail Implementation	\$	2,000,000.00 \$	-	\$ 1,200,000.00	\$ 800,000.00	\$ -	\$ -
Pay-By-Mail Procurement	\$	1,000,000.00 \$	300,000.00	\$ 700,000.00	\$ -	\$ -	\$ -
Safety Technology - Automated Incident Detection Cameras	\$	4,776,866.49 \$	4,776,900.00	\$ -	\$ -	\$ -	\$ -
Toll Violation Mitigation - Automated License Plate Reader (ALPR) Technology	\$	3,238,188.24 \$	3,238,200.00	\$ -	\$ -	\$ -	\$ -
Grand Total	\$	11,015,054.73 \$	8,315,100.00	\$ 1,900,000.00	\$ 800,000.00	\$ -	\$ -

Priority Rank #2										
Project Title	Sum of	Total Project Cost	2024		2025		2026	2027		2028
Roadway Traveler Communications - 183A Phase I & II Dynamic Message Signs	\$	1,871,087.10 \$	-	\$	1,871,087.10	\$	-	\$ -	\$	-
Roadway Traveler Communications - MoPac Single Line DMS (6 Locations)	\$	1,660,777.65 \$	-	\$	1,660,777.65	\$	-	\$ -	\$	-
Safety Technology - Lane Violation Detection	\$	1,588,124.06 \$	-	\$	1,588,124.06	\$	-	\$ -	\$	-
TIM Center Expansion and Technology	\$	6,760,000.00 \$	6,760,000.00	\$	-	\$	-	\$ -	\$	-
Grand Total	\$	11,879,988.81 \$	6,760,000.00	\$	5,119,988.81	\$	-	\$ -	\$	-

		Priority Rank #3						
Project Title	Sum of T	otal Project Cost	2024	2025	2026		2027	2028
Safety Technology - Wrong Way Driving MIP (6 Locations)	\$	2,128,944.52 \$	-	\$ 2,128,944.52 \$		-	\$ -	\$ -
Grand Total	\$	2,128,944.52 \$	-	\$ 2,128,944.52 \$		-	\$ -	\$ -

	Sum of T	otal Project Cost	2024	2025	2026	2027	2028
OPS Total All Ranks	\$	25,023,988.06	\$ 15,075,100.00	\$ 9,148,933.33 \$	800,000.00\$	- \$	-

Project ID: Project Title:	033 Roadway Traveler Communications - 183A Phase I & II	Budget Fiscal Year (FY): Roadway Impacted:	2025 183A	
Fund: Department:	Dynamic Message Signs General Operations	Total Project Cost:	\$	1,871,087.10
Description:	Installation of four (4) front-access, color, full-matrix dyn Mobility Authority to disseminate real-time information incidents, detours, work zones) to improve mobility and cabinet assemblies, power services (120/240V), conduit, Small-form verification cameras will be installed using w current messages in real-time.	related to traffic and roadw safety. The project will inclu ground boxes, and ancillary	vay con ude nev / infrasi	ditions (e.g., weather, queues, w cantilevered structures, displays, tructure for a complete installation.

Strategic Plan Alignment: Safety, Reliability, Innovation, Service

Project Forecast Year (FY)		Forecast
2024	\$	-
2025	\$	1,871,087.10
2026	\$	-
2027	\$	-
2028	\$	-
	\$	1,871,087.10
Impact to Future Operating Budget (Y/N)	FTE Needed (	(Y/N)
Yes	No	

Project ID: Project Title:	036 Safety Technology - Lane Violation Detection	Budget Fiscal Year (FY):2025onRoadway Impacted:MOPAC MNLN & 183N			
Fund: Department:	General Operations	Total Project Cost:	\$	1,588,124.06	
Description:	Installation of fourteen (14) integrated systems to detect il the MoPac Expressway and 183N corridors allowing the Mo these events. The integrated system will include multiple fi an edge-compute processor and networking equipment to (e.g., notify operational staff, collect license plate informat existing overhead gantries and sign bridges, while the projection boxes, and ancillary infrastructure necessary for a completed	obility Authority to better ixed CCTV cameras equip identify "lane diving" eve tion). Installation of lane v ect includes new cabinet a	r identi ped wi ents ar violatio	ify, quantify, prohibit, and enforce ith embedded video analytics, as well as nd trigger the appropriate response on detection systems will leverage	

Strategic Plan Alignment: Safety, Stewardship, Innovation

Project Forecast Year (FY)		Forecast
2024	\$	-
2025	\$	1,588,124.06
2026	\$	-
2027	\$	-
2028	\$	-
	\$	1,588,124.06
Impact to Future Operating Budget (Y/N)	FTE Needed (Y/	N)
Yes	No	

Project ID:	037	Budget Fiscal Year (FY): 2024					
Project Title:	Safety Technology - Automated Incident Detection	Roadway Impacted:	SYSTEM				
	Cameras						
Fund:	General	Total Project Cost:	\$	4,776,866.49			
Department:	Operations						
Description:	Installation of two-hundred forty-five (245) fixed camer Expressway, 290E, 183A, 183S, SH71, 45SW) providing c track, and monitor events more efficiently. Minimizing (e.g., crash, debris on roadway, stalled vehicle, wrong w secondary incidents. This project will include the physic power services, fiber optic communication drops, cond licenses necessary for a complete installation. Existing i electrical power services, conduit duct bank, junction b	overage and real-time video the time needed for the ope vay vehicle, pedestrian on sh cal infrastructure—including uit, ground boxes, and ancilla nfrastructure— including str	for the rationa oulder camera ary har ucture	e video analytics platform to identify, al staff to identify and verify an event ) will decrease the likelihood for as, cabinet assemblies, device poles, dware—as well as the software s, fiber optic communications,			

Strategic Plan Alignment: Safety, Stewardship, Innovation

Project Forecast		
Year (FY)		Forecast
2024	\$	4,776,900.00
2025	\$	-
2026	\$	-
2027	\$	-
2028	\$	-
	\$	4,776,900.00
Impact to Future Operating Budget (Y/N)	FTE Needed (Y	/N)
Yes	No	

Project ID:	038	Budget Fiscal Year (FY): 2024 -2025						
Project Title:	Toll Violation Mitigation - Automated License Plate Reader (ALPR) Technology	Roadway Impacted:	71E, 45SW, 183S, 183A					
Fund:	General	Total Project Cost:	\$	3,238,188.24				
Department:	Operations							
Description:	Installation of one-hundred seven (107) Automated License gantries—one per lane and instrumented shoulders. The sy the new technology, as well as capture real-time data abou require the installation of new cabinet assemblies, electrica infrastructure for a complete installation. To the greatest e bank, junction boxes, fiber optic backhaul communications	rstem will allow the Mol at corridor utilization, tra al power services, fiber of xtent possible, the exist	oility Au affic vo optic co	uthority to identify toll violators using lumes, and more. This project will ommunication drops, and underground				

#### Strategic Plan Alignment: Stewardship, Reliability

Project Forecast Year (FY)		Forecast
2024	\$	3,238,200.00
2025	\$	-
2026	\$	-
2027	\$	-
2028	\$	-
	\$	3,238,200.00
Impact to Future Operating Budget (Y/N)	FTE Needed (Y/N	1)
Yes	No	

Project ID:	044	Budget Fiscal Year (FY	' <b>):</b> 2025	i
Project Title:	Roadway Traveler Communications - MoPac Single Line DMS (6 Locations)	Roadway Impacted:	MOP	PAC MNLN
Fund:	General	Total Project Cost:	\$	1,660,777.65
Department:	Operations			
Description:	Installation of six (6) front-access, single-line dynamic me Mobility Authority to disseminate real-time information r CONGESTED, TOLLING ENFORCED). The project will includ (120/240V), conduit, ground boxes, and ancillary infrastru junction boxes, and fiber optic backhaul communications	related to the status of th le new electronic displays acture and leverage existi	e expre s, cabine	ss lane (e.g., OPEN, CLOSED, et assemblies, power services

Strategic Plan Alignment: Safety, Reliability, Innovation

Project Forecast		
Year (FY)		Forecast
2024	\$	-
2025	\$	1,660,777.65
2026	\$	-
2027	\$	-
2028	\$	-
	\$	1,660,777.65
Impact to Future Operating Budget (Y/N)	FTE Needed (	Y/N)
Yes	No	

Project ID: Project Title:			): 2025 MOPAC MNLN						
und: General <b>Total Proj</b> e Department: Operations		Total Project Cost:	\$	2,128,944.52					
Description:	Installation of six (6) wrong-way vehicle detection systems detect, correct, and notify the Mobility Authority of vehicle overall safety of the corridor by immediately detecting wro driver behavior before entering the corridor in the wrong of infrastructure—including cameras, sensors, cabinet assems conduit, ground boxes, and ancillary hardware—as well as infrastructure—including fiber optic communications, elect backhaul communications—will be re-utilized to the greater	es entering the corridor in ong-way driving events an lirection at full speed. Thi olies, device poles, power the software licenses nec trical power services, con	nprope d actua s proje service essary	rly. The system will improve the ating a localized response to correct ct will include the physical es, fiber optic communication drops, for a complete installation. Existing					

Strategic Plan Alignment: Safety, Reliability, Innovation, Service

Project Forecast Year (FY)		Forecast
2024	\$	-
2025	\$	2,128,944.52
2026	\$	-
2027	\$	-
2028	\$	-
	\$	2,128,944.52
Impact to Future Operating Budget (Y/N)	FTE Needed	(Y/N)
Yes	No	

Project ID: Project Title:	063 Pay-By-Mail Procurement	Budget Fiscal Year (FY): Roadway Impacted:	: 2024-2025 SYSTEM						
Fund: Department:	Operating Operations	Total Project Cost:	\$	1,000,000.00					
Description:	Procurement of a Pay-By-Mail processing services contract								

Strategic Plan Alignment: Stewardship, Service

Project Forecast

Year (FY)		Forecast
2024	\$	300,000.00
2025	\$	700,000.00
2026	\$	-
2027	\$	-
2028	\$	-
	\$	1,000,000.00
Impact to Future Operating Budget (Y/N)	FTE Needed	(Y/N)
No	No	

Project ID: Project Title:	064 Pay-By-Mail Implementation	Budget Fiscal Year (FY): Roadway Impacted:	: 2024-2025 SYSTEM				
Fund: Department:	Operating Operations	Total Project Cost:	\$	2,000,000.00			

**Description:** Implementation of Pay-By-Mail processing services contract

#### Strategic Plan Alignment: Stewardship, Service

Project Forecast

Year (FY)		Forecast
2024	\$	-
2025	\$	1,200,000.00
2026	\$	800,000.00
2027	\$	-
2028	\$	-
	\$	2,000,000.00
Impact to Future Operating Budget (Y/N)	FTE Needed (	Y/N)
No	No	

Project ID: Project Title:	084 TIM Center Expansion and Technology	Budget Fiscal Year (FY): Roadway Impacted:	· · /						
Fund: Department:	Operating Operations	Total Project Cost:	\$	6,760,000.00					
Description:	Major and minor renovation of the existing TIM Center buil structure. Additional technology is planned to include a vide	•		a building addition to the existing					

Strategic Plan Alignment: Safety, Reliability, Collaboration, Service

**Project Forecast** Year (FY) Forecast 6,760,000.00 2024 \$ \$ \$ 2025 \_ 2026 2027 \$ \$ 2028 \$ 6,760,000.00 Impact to Future Operating Budget (Y/N) FTE Needed (Y/N) Yes Yes





# INFORMATION TECHNOLOGY

The IT Department is responsible for maintaining the integrity of the agency's toll system, supporting revenue collection activities, and safeguarding the agency's internal and communication network. The IT Department also supports the agency's emerging technology efforts by lending technical expertise and implementing approved initiatives.

The core services provided by the Information Technology Department in support of its internal and external customers are outlined below:

- Information Technology (IT) Ensure the integrity of the Mobility Authority's computers, storage, network and other physical devices, infrastructure and processes used to create, process, store, secure and exchange all forms of electronic data.
- Intelligent Transportation Systems (ITS) Deploy various ITS technologies on Authority roads to detect, manage and report on roadway incidents. ITS technologies also assist in improving safety and the customer experience for our roadways through early detection and notification to public safety agencies.
- Toll Systems Oversee daily operation of the electronic toll collection systems operations. Monitor system performance and transaction reconciliation. Oversee system maintenance to ensure accuracy and dependability. Manage new toll collection system installation while maintaining current operational metrics.
- Transaction Processing. Manage the workflows associated with transaction processing, product management, discount management, billing management and product pricing. Ensure that transactions process in a predictable, consistent manner in compliance with the mobility authority's business rules and within compliance with national interoperability requirements. Monitor the data exchange operations support functions. Manage the Transaction Operations Management Solution (TOMS). Oversee reporting and analytics processes.

The IT Department will continue to set a solid foundation for the Mobility Authority's future. These efforts include continued development of the Data Platform System, the integration point for all transaction processing and data analytics; managing the replacement of the Authority's aging toll systems; upgrading the agency's communication infrastructure; and supporting regional and national interoperability efforts.

#### **Strategic Goals**

- Deliver on Commitments to our Customers and our Investors, Explore Efforts that Extend Beyond Roadways, Explore Transformative Technology and Adopt Industry Best Practices
- Employ a Collaborative Approach to Implementing Mobility Solutions, Deliver Responsible Mobility Solutions that Respect the Communities We Serve, Deliver on Commitments to our Customers and our Investors

# Five-Year Capital Plan Information Technology Department

Priority Rank #1											
Project Title	Sum of	Total Project Cost	2024		2025		2026		2027	2028	
Toll System Replacement	\$	46,072,032.76	\$ 27,533,200.00	\$	7,104,975.15	\$	1,433,857.61	\$	-	\$ 10,000,000.00	
Kapsch Central Host Upgrades	\$	1,000,000.00	\$ 1,000,000.00	\$	-	\$	-	\$	-	\$-	
DPS Enh-Release 5	\$	1,154,000.00	\$ 1,154,000.00	\$	-	\$	-	\$	-	\$-	
Grand Total	\$	48,226,032.76	\$ 29,687,200.00	\$	7,104,975.15	\$	1,433,857.61	\$	-	\$ 10,000,000.00	

Priority Rank #2										
Project Title	Sum of Tot	al Project Cost	2024		2025	2026	2	2027		2028
Kapsch Mopac Upgrades	\$	300,000.00 \$	-	\$	300,000.00 \$	-	\$	-	\$	-
Grand Total	\$	300,000.00 \$	-	\$	300,000.00 \$	-	\$	-	\$	-

Priority Rank #3												
Project Title	Sum of	Total Project Cost		2024		2025		2026		2027		2028
Roadway Traveler Communications - roadside units 183N	\$	439,843.55	\$	-	\$	-	\$	439,843.55	\$	-	\$	-
Roadway Traveler Communications - roadside units 183S	\$	733,444.18	\$	-	\$	733,444.18	\$	-	\$	-	\$	-
Roadway Traveler Communications - roadside units 290E	\$	627,732.01	\$	-	\$	627,732.01	\$	-	\$	-	\$	-
Roadway Traveler Communications - roadside units 71E	\$	20,049.90	\$	-	\$	20,049.90	\$	-	\$	-	\$	-
Roadway Traveler Communications - Roadside Units MIP	\$	235,638.00	\$	-	\$	235,638.00	\$	-	\$	-	\$	-
Grand Total	\$	2,056,707.64	\$	-	\$	1,616,864.09	\$	439,843.55	\$	-	\$	-

	Sum of To	tal Project Cost	2024	2025	2	2026	202	27	2028
IT Total All Ranks	\$	50,582,740.40	\$ 29,687,200.00	\$ 9,021,839.24	\$ 1,8	373,701.16 \$	;	-	\$ 10,000,000.00

Project ID: Project Title:	010 Roadway Traveler Communications - roadside units 290E	Budget Fiscal Year (FY):2025side units 290ERoadway Impacted:290E			
Fund: Department:	General IT	Total Project Cost:	\$	627,732.01	
Description:	Installation of nine (9) roadside units (RSU) along the 290E Mobility Authority to communicate directly to in-vehicle sy				

		_	
Pro	iect	For	ecast

Year (FY)		Forecast
2024	\$	-
2025	\$	627,732.01
2026	\$	-
2027	\$	-
2028	\$	-
	\$	627,732.01
Impact to Future Operating Budget (Y/N)	FTE Needed (	Y/N)
Yes	No	

Project ID: Project Title:	013 Roadway Traveler Communications - roadside units 71E	Budget Fiscal Year (FY): 2025 Roadway Impacted: 71E			
Fund: Department:	General IT	Total Project Cost:	\$	20,049.90	
Description:	Installation of one (1) roadside units (RSU) along the SH71 of Authority to communicate directly to in-vehicle systems an				

Project Forecast
------------------

Year (FY)		Forecast
2024	\$	-
2025	\$	20,049.90
2026	\$	-
2027	\$	-
2028	\$	-
	\$	20,049.90
Impact to Future Operating Budget (Y/N)	FTE Needed (Y/N)	
Yes	No	

Project ID: Project Title:	020 Budget Fiscal Year (FY): 2025 Roadway Traveler Communications - roadside units 183S Roadway Impacted: 183S				
Fund: Department:	General IT	Total Project Cost:	\$	733,444.18	
Description:	Installation of eleven (11) roadside units (RSU) along the 18 Mobility Authority to communicate directly to in-vehicle sy				

Project Forecast
------------------

Year (FY)		Forecast
2024	\$	-
2025	\$	733,444.18
2026	\$	-
2027	\$	-
2028	\$	-
	\$	733,444.18
Impact to Future Operating Budget (Y/N)	FTE Needed (Y	/N)
Yes	No	

Project ID: Project Title:	<b>5 ( , )</b>				
Fund: Department:	General IT	Total Project Cost:	\$	439,843.55	
Description:	Installation of ten (10) roadside units (RSU) along the 183N Mobility Authority to communicate directly to in-vehicle sy				

Project Forecast Year (FY)		Forecast
2024	\$	-
2025	\$	-
2026	\$	439,843.55
2027	\$	-
2028	\$	-
	\$	439,843.55
Impact to Future Operating Budget (Y/N)	FTE Needed (	Y/N)
Yes	No	

Project ID: Project Title:	032Budget Fiscal Year (FY):2025-26Toll System ReplacementRoadway Impacted:183A				
Fund: Department:	Renewal & Replacement IT	Total Project Cost:	\$	7,104,975.15	
Description:	183A - Provide Electronic Toll Collection Integration and Maintenance Services (ETCS) including roadside functionality (AVI, AVC, VES, DVAS) and Toll Facility Host (TFH) functionality. The TFH functionality includes trip building, dynamic pricing, image processing, reporting/auditing, and interfaces with other CTRMA third-party systems.				

#### Strategic Plan Alignment: Stewardship, Reliability

Project Forecast Year (FY)		Forecast
2024	\$	-
2025	\$	7,104,975.15
2026	\$	-
2027	\$	-
2028	\$	-
	\$	7,104,975.15
Impact to Future Operating Budget (Y/N)	FTE Needed (Y/N)	
Yes	No	

Project ID: Project Title:	045 Roadway Traveler Communications - Roadside Units MIP	Budget Fiscal Year (FY): 2025 Roadway Impacted: MOPAC MNLN		MNLN
Fund: Department:	MoPac General IT	Total Project Cost:	\$	235,638.00
Description:	Installation of fifteen (15) roadside units (RSU) along the M Mobility Authority to communicate directly to in-vehicle sy			

Strategic Plan Alignment: Safety, Reliability, Innovation

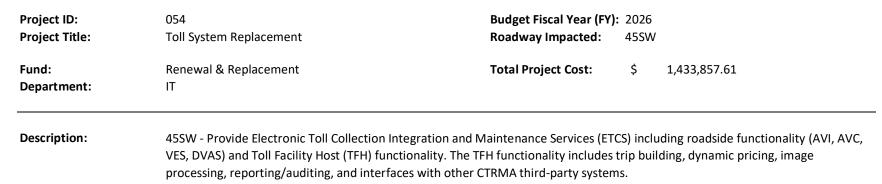
Year (FY)		Forecast
2024	\$	-
2025	\$	235,638.00
2026	\$	-
2027	\$	-
2028	\$	-
	\$	235,638.00
Impact to Future Operating Budget (Y/N)	FTE Needed (Y/	'N)
Yes	No	

Project ID: Project Title:	052 Toll System Replacement	Budget Fiscal Year (FY) Roadway Impacted:	2028 : 1835	
Fund: Department:	Renewal & Replacement IT	Total Project Cost:	\$	10,000,000.00
Description:	183S - Provide Electronic Toll Collection In VES, DVAS) and Toll Facility Host (TFH) fun processing, reporting/auditing, and interfa	ctionality. The TFH functionality includes	trip bu	-

Project Forecast Year (FY)		Forecast
2024	\$	-
2025	\$	-
2026	\$	-
2027	\$	-
2028	\$	10,000,000.00
	\$	10,000,000.00
Impact to Future Operating Budget (Y/N)	FTE Needed	(Y/N)
Yes	No	

Project ID: Project Title:	053 Toll System Replacement	Budget Fiscal Year (FY): Roadway Impacted:	2023 290E	
Fund: Department:	Renewal & Replacement IT	Total Project Cost:	\$	12,396,000.00
Description:	290E - Provide Electronic Toll Collection Integration and Ma VES, DVAS) and Toll Facility Host (TFH) functionality. The TF processing, reporting/auditing, and interfaces with other C	H functionality includes t	rip bu	•

Project Forecast Year (FY)		Forecast
2024	\$	12,396,000.00
2025	\$	-
2026	\$	-
2027	\$	-
2028	\$	-
	\$	12,396,000.00
Impact to Future Operating Budget (Y/N)	FTE Needed (Y	/N)
Yes	No	



Project Forecast Year (FY)		Forecast
2024	\$	-
2025	\$	-
2026	\$	1,433,857.61
2027	\$	-
2028	\$	-
	\$	1,433,857.61
Impact to Future Operating Budget (Y/N)	FTE Needed	(Y/N)
Yes	No	

Project ID: Project Title:	055 Toll System Replacement	Budget Fiscal Year (FY): Roadway Impacted:	2023- 71E	2024	
Fund: Department:	Renewal & Replacement IT	Total Project Cost:	\$	11,109,500.00	
Description:	71E - Provide Electronic Toll Collection Integration and Maintenance Services (ETCS) including roadside functionality (AVI, AVC, VES, DVAS) and Toll Facility Host (TFH) functionality. The TFH functionality includes trip building, dynamic pricing, image processing, reporting/auditing, and interfaces with other CTRMA third-party systems.				

Project Forecast Year (FY)		Forecast
2024	\$	11,109,500.00
2025	\$	-
2026	\$	-
2027	\$	-
2028	\$	-
	\$	11,109,500.00
Impact to Future Operating Budget (Y/N)	FTE Needed	(Y/N)
Yes	No	

Project ID:	056	Budget Fiscal Year (FY): 2024		
Project Title:	Toll System Replacement	Roadway Impacted:	MOPA	C MNLN
Fund: Department:	MoPac General IT	Total Project Cost:	\$	4,027,700.00
Description:	MoPac - Provide Electronic Toll Collection Integration and M AVC, VES, DVAS) and Toll Facility Host (TFH) functionality. T processing, reporting/auditing, and interfaces with other C	he TFH functionality inclu	des trij	

Project Forecast Year (FY)		Forecast
2024	\$	4,027,700.00
2025	\$	-
2026	\$	-
2027	\$	-
2028	\$	-
	\$	4,027,700.00
Impact to Future Operating Budget (Y/N)	FTE Needed (Y/N)	
No	No	

Project ID: Project Title:	081 Kapsch Central Host Upgrades	Budget Fiscal Year (FY): Roadway Impacted:	: 2024 MOPAC MNLN		
Fund: Department:	MoPac Operating IT	Total Project Cost:	\$	1,000,000.00	
Description:	Replacement, configuration, and data migration of core inf considered a hardware refresh of the image storage, data s secondary systems.				

# Strategic Plan Alignment: Stewardship, Reliability

Year (FY)		Forecast
2024	\$	1,000,000.00
2025	\$	-
2026	\$	-
2027	\$	-
2028	\$	-
	\$	1,000,000.00
Impact to Future Operating Budget (Y/N)	FTE Needed (Y/N)	
No	No	

Project ID:	082	Budget Fiscal Year (FY)	: 2024	
Project Title:	DPS Enh-Release 5	Roadway Impacted:	SYSTI	EM
Fund: Department:	Operating	Total Project Cost:	\$	1,154,000.00
Description:	•	R Lookup Tool, enhancements for ease of use		• •
	Additional long-term enhancements o	of Data Platform could include additional disc	ount pr	ograms, account management, parking
	/ airport parking, and data access for r	esearch or public use.		

### Strategic Plan Alignment: Reliability, Innovation

Project Forecast Year (FY)		Forecast
2024	\$	1,154,000.00
2025	\$	-
2026	\$	-
2027	\$	-
2028	\$	-
	\$	1,154,000.00
Impact to Future Operating Budget (Y/N)	FTE Needed	(Y/N)
No	No	

Project ID:	083	Budget Fiscal Year (FY):	: 2025						
Project Title:	Kapsch Mopac Upgrades	Roadway Impacted:	MOPAC	MNLN					
Fund: Department:	MoPac Operating IT	Total Project Cost:	\$	300,000.00					
Description:	Replacement, configuration, and data migration of core inf considered a hardware refresh of the image storage, data s secondary systems.								

# Strategic Plan Alignment: Safety, Reliability

Project	Forecast
•	

Year (FY)		Forecast
2024	\$	-
2025	\$	300,000.00
2026	\$	-
2027	\$	-
2028	\$	-
	\$	300,000.00
Impact to Future Operating Budget (Y/N)	FTE Needed (Y/N)	
No	No	



EXIT

1



# ENGINEERING

The role of the Engineering Department is to plan, develop, construct, and maintain major capital improvement projects in Williamson and Travis counties (from initial concept through final construction acceptance and into long term operations and maintenance).

The Engineering Department works extensively internally and externally to develop projects for the agency and region. These efforts include:

- Project Inception and Feasibility. Coordinate with other transportation providers in the region Texas Department of Transportation (TxDOT), Capital Area Metropolitan Planning Organization (CAMPO), City of Austin, City of Cedar Park, Travis County, and Williamson County to assure that all mobility needs are included in the region's Long Range Transportation Plan. Provide feasibility analysis for selected projects to evaluate implementation priority.
- Project Development and Implementation. Develop and implement priority projects based upon preliminary designs, appropriate level of environmental study, and input from regional transportation partners. Evaluate and determine the appropriate project delivery method based on complexity, stakeholders, and financial considerations. Manage the construction of all agency projects through project final acceptance.
- Roadway and Facility Maintenance. Inspect and manage routine roadway and facility maintenance, including all aspects of the roadway within the limits of the right-of-way, excluding the toll collection and toll systems infrastructure (which is maintained by the Operations Department). Develop, design, and manage repair and replacement projects. Roadway maintenance includes assuming responsibility for vegetative maintenance such as mowing, snow and ice operations, incident response, removal of debris and remedial repairs, as needed. The Mobility Authority takes the lead on managing the Performance Based Maintenance Contract (PBMC) with TxDOT reimbursing the agency for its portion of the maintenance responsibilities for shared facilities. Non-capital improvement initiatives are anticipated, including guardrail, cable barrier, bollard replacement and large sign replacement, to maintain safety.

### Strategic Goals

- Build, operate and maintain toll and non-toll roads that reduce congestion and connect our region in innovative and safe ways
- Develop and adhere to a system-wide capital improvement plan
- Implement financial strategy and policies that prioritize long-term system health and growth, a decreased reliance on debt, and good financial stewardship
- Maintain and enhance our strategic partnerships to advance the common goals we share with our regional partner agencies
- Make targeted investments in other transportation solutions that connect to our system and enhance quality of life

# Five-Year Capital Plan Engineering Department

		Priority Rank #1					
Project Title	Sum	of Total Project Cost	2024	2025	2026	2027	2028
183A Added Capacity (Design)	\$	27,000,000.00	\$ 8,714,000.00	\$ 8,714,000.00	\$ 8,714,000.00	\$ 858,000.00	\$ -
183A Phase II Small Sign Replacement	\$	1,518,000.00	\$ 637,184.57	\$ -	\$ -	\$ -	\$ -
290E Maintenance Yard Expansion	\$	85,000.00	\$ 85,000.00	\$ -	\$ -	\$ -	\$ -
290E Maintenance Yard Pond Expansion	\$	35,000.00	\$ 35,000.00	\$ -	\$ -	\$ -	\$ -
290E PH IV (Design - Full Build - Schematic/Environmental)	\$	50,000,000.00	\$ -	\$ 16,600,000.00	\$ 16,600,000.00	\$ 16,800,000.00	\$ -
Barton Skyway Development + Construction	\$	10,107,058.93	\$ 5,300,000.00	\$ -	\$ -	\$ -	\$ -
CTB Delineator - 100' Spacing, 290@183, 290@130, 183@71, 71@130, 45SW@MoPac	\$	62,700.00	\$ 62,700.00	\$ -	\$ -	\$ -	\$ -
CTB Delineator - 100' Spacing, 45SW	\$	15,200.00	\$ 15,200.00	\$ -	\$ -	\$ -	\$ -
CTB Delineator - 100' Spacing, MoPac EL, North of FM 2222	\$	37,150.00	\$ 37,150.00	\$ -	\$ -	\$ -	\$ -
CTB Delineator - 100' Spacing, MoPac EL, South of FM 2222	\$	32,350.00	\$ 32,350.00	\$ -	\$ -	\$ -	\$ -
Maintenance Yard Improvement Support + Add'tl Site Investigations	\$	800,000.00	\$ 800,000.00	\$ -	\$ -	\$ -	\$ -
MBGF Improvements - Project #2	\$	3,000,000.00	\$ 3,000,000.00	\$ -	\$ -	\$ -	\$ -
MoPac PFC - Flexible Pavement w/Delineator Replacement	\$	11,390,000.00	\$ -	\$ -	\$ 11,390,000.00	\$ -	\$ -
MoPac PFC Fog Seal and Surface Repair	\$	1,800,000.00	\$ 1,800,000.00	\$ -	\$ -	\$ -	\$ -
Snow Equipment	\$	35,000.00	\$ 35,000.00	\$ -	\$ -	\$ -	\$ -
Wall Monitoring - System Wide	\$	300,000.00	\$ 300,000.00	\$ -	\$ -	\$ -	\$ -
45SW at 1626 Intersection	\$	1,300,000.00	\$ 1,300,000.00	\$ -	\$ -	\$ -	\$ -
MoPac South (Preliminary Engineering/Procurement)	\$	7,500,000.00	\$ -	\$ 3,750,000.00	\$ 3,750,000.00	\$ -	\$ -
Badger Pond Repair	\$	405,000.00	\$ 405,000.00	\$ -	\$ -	\$ -	\$ -
Grand Total	\$	115,422,458.93	\$ 22,558,584.57	\$ 29,064,000.00	\$ 40,454,000.00	\$ 17,658,000.00	\$ -

		Priority Rank #2							
Project Title	Sum o	of Total Project Cost	2024	2025		2026		2027	2028
183A Added Capacity (Construction)	\$	142,000,000.00	\$ -	\$ -	\$	-	\$ -	47,249,800.00	\$ 62,999,733.33
290E Added Capacity	\$	94,000,000.00	\$ -	\$ -	\$	8,367,450.00	\$	8,367,450.00	\$ 25,811,500.00
290E Large & Small Sign Replacement	\$	3,850,000.00	\$ -	\$ 3,850,000.00	\$	-	\$	-	\$-
Maintenance Vehicle (1)	\$	65,000.00	\$ -	\$ 65,000.00	\$	-	\$	-	\$-
Maintenance Yard Site Acquisition (ROW Purchase)	\$	4,400,000.00	\$ -	\$ 4,400,000.00	\$	-	\$	-	\$-
Slab Stabilization for 183N	\$	300,000.00	\$ -	\$ -	\$	150,000.00	\$	150,000.00	\$-
Slab Stabilization for 183S	\$	102,532.00	\$ -	\$ 102,532.00	\$	-	\$	-	\$-
Slab Stabilization for 290E	\$	1,000,000.00	\$ -	\$ 500,000.00	\$	250,000.00	\$	250,000.00	\$-
MoPac South (D/B Construction)	\$	1,000,000,000.00	\$ -	\$ -	\$1	95,200,000.00	\$1	95,200,000.00	\$195,200,000.00
290E PH IV (Construction - Full Build)	\$	1,500,000,000.00	\$ -	\$ -	\$	-	\$	-	\$ 250,000,000.00
Grand Total	\$	2,745,717,532.00	\$ -	\$ 8,917,532.00	\$2	03,967,450.00	\$ <b>2</b> !	51,217,250.00	\$534,011,233.33

		Priority Rank #3					
Project Title	Sum o	f Total Project Cost	2024	2025	2026	2027	2028
Bliss Spillar Drainage	\$	840,000.00	\$ -	\$ 840,000.00	\$ -	\$ -	\$ -
Escarpment Turnaround	\$	1,120,000.00	\$ -	\$ 1,120,000.00	\$ -	\$ -	\$ -
SB Windsor Exit Ramp	\$	440,000.00	\$ -	\$ -	\$ -	\$ 440,000.00	\$ -
SH 71 TOM- Flexible Pavement	\$	2,900,000.00	\$ -	\$ -	\$ 2,900,000.00	\$ -	\$ -
System-wide ITS SUE Investigations	\$	2,760,000.00	\$ -	\$ 2,760,000.00	\$ -	\$ -	\$ -
Truss Bridge Aesthetics & Lighting (Montopolis Bridge)	\$	7,166,000.00	\$ -	\$ -	\$ -	\$ -	\$ 7,166,000.00
Trails - SUP/Sidewalk	\$	20,000,000.00	\$ -	\$ 5,000,000.00	\$ 5,000,000.00	\$ 5,000,000.00	\$ 5,000,000.00
Grand Total	\$	35,226,000.00	\$ -	\$ 9,720,000.00	\$ 7,900,000.00	\$ 5,440,000.00	\$ 12,166,000.00

	Sum o	of Total Project Cost	2024	2025	2026	2027	2028
ENG Total All Ranks	\$	2,896,365,990.93	\$ 22,558,584.57	\$ 47,701,532.00	\$ 252,321,450.00	\$ 274,315,250.00	\$546,177,233.33

Project ID: Project Title:	003 183A Phase II Small Sign Replacement	Budget Fiscal Year (FY): 2023-2024 Roadway Impacted: 183A			
Fund: Department:	Renewal & Replacement Engineering	Total Project Cost:	\$	1,518,000.00	
Description:	Replace all small signs along 183A Phase I & II				

Strategic Plan Alignment: Safety, Stewardship

Year (FY)		Forecast
2024	\$	637,184.57
2025	\$	-
2026	\$	-
2027	\$	-
2028	\$	-
	\$	637,184.57
Impact to Future Operating Budget (Y/N)	FTE Needed (Y/	′N)
No	No	

Project ID: Project Title:	009 290E Large & Small Sign Replacement	Budget Fiscal Year (FY): Roadway Impacted:	2025 290E	
Fund: Department:	Renewal & Replacement Engineering	Total Project Cost:	\$	3,850,000.00

Description: Phase I & II Large and Small Sign Replacement

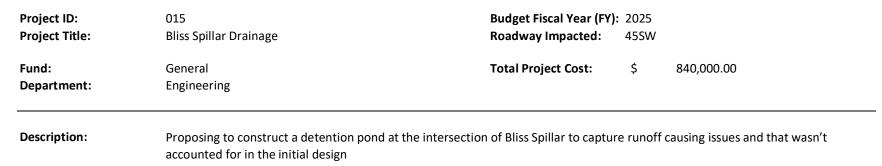
Strategic Plan Alignment: Safety, Stewardship

Year (FY)		Forecast
2024	\$	-
2025	\$	3,850,000.00
2026	\$	-
2027	\$	-
2028	\$	-
	\$	3,850,000.00
Impact to Future Operating Budget (Y/N)	FTE Needed	(Y/N)
No	No	

Project ID: Project Title:	012 SH 71 TOM- Flexible Pavement	Budget Fiscal Year (FY Roadway Impacted:	): 2026 71E	
Fund: Department:	Renewal & Replacement Engineering	Total Project Cost:	\$	2,900,000.00
Description:	1" TOM overlay of Express Lane			

Strategic Plan Alignment: Stewardship

Year (FY)		Forecast
2024	\$	-
2025	\$	-
2026	\$	2,900,000.00
2027	\$	-
2028	\$	-
	\$	2,900,000.00
Impact to Future Operating Budget (Y/N)	FTE Needed	(Y/N)
No	No	



### Strategic Plan Alignment: Stewardship

Year (FY)		Forecast
2024	\$	-
2025	\$	840,000.00
2026	\$	-
2027	\$	-
2028	\$	-
	\$	840,000.00
Impact to Future Operating Budget (Y/N)	FTE Needed ()	//N)
No	No	

	Roadway Impacted:	183S	
Fund:GeneralDepartment:Engineering	Total Project Cost:	\$	7,166,000.00

**Description:** Aesthetic and pedestrian improvements along the Montopolis Truss Bridge

### Strategic Plan Alignment: Innovation

Year (FY)		Forecast
2024	\$	-
2025	\$	-
2026	\$	-
2027	\$	-
2028	\$	7,166,000.00
	\$	7,166,000.00
Impact to Future Operating Budget (Y/N)	FTE Needed (	(Y/N)
Yes	No	

Project ID:	019	Budget Fiscal Year (FY):	2025	
Project Title:	Slab Stabilization for 183S	Roadway Impacted:	183S	
Fund: Department:	Renewal & Replacement Engineering	Total Project Cost:	\$	102,532.00

Description: Slab Stabilization as necessary, locations TBD

Strategic Plan Alignment: Safety, Stewardship


Year (FY)		Forecast
2024	\$	-
2025	\$	102,532.00
2026	\$	-
2027	\$	-
2028	\$	-
	\$	102,532.00
Impact to Future Operating Budget (Y/N)	FTE Needed (Y/N)	
No	No	

Project ID: Project Title:	021 Slab Stabilization for 183N	Budget Fiscal Year (FY): 2026 Roadway Impacted: 183N
Fund: Department:	Renewal & Replacement Engineering	<b>Total Project Cost:</b> \$ 150,000.00

Description: Slab Stabilization as necessary, locations TBD

Strategic Plan Alignment: Safety, Stewardship

Year (FY)		Forecast
2024	\$	-
2025	\$	-
2026	\$	150,000.00
2027	\$	-
2028	\$	-
	\$	150,000.00
Impact to Future Operating Budget (Y/N)	FTE Needed (Y/N)	
No	No	



**Description:** Purchase of a new maintenance vehicle

### Strategic Plan Alignment: Stewardship

Year (FY)		Forecast
2024	\$	-
2025	\$	65,000.00
2026	\$	-
2027	\$	-
2028	\$	-
	\$	65,000.00
Impact to Future Operating Budget (Y/N)	FTE Needed (Y/N)	
Yes	No	

Project ID:	024	Budget Fiscal Year (FY)	: 2024	
Project Title:	Maintenance Yard Improvement Support + Add'tl Site Investigations	Roadway Impacted:	SYSTEM	l
Fund:	General	Total Project Cost:	\$	800,000.00
Department:	Engineering			

**Description:** Research and site investigation for potential maintenance yard along 183A

### Strategic Plan Alignment: Stewardship, Reliability

Year (FY)		Forecast
2024	\$	800,000.00
2025	\$	-
2026	\$	-
2027	\$	-
2028	\$	-
	\$	800,000.00
Impact to Future Operating Budget (Y/N)	FTE Needed (Y/N)	
No	No	

Project ID: Project Title:	025 Maintenance Yard Site Acquisition (ROW Purchase)	Budget Fiscal Year (FY): 2025 Roadway Impacted: SYSTEM		
Fund: Department:	General Engineering	Total Project Cost:	\$ 4,400,000.00	
Description:	ROW purchase for potential maintenance yard along 183A			


Strategic Plan Alignment: Stewardship, Reliability

Year (FY)		Forecast
2024	\$	-
2025	\$	4,400,000.00
2026	\$	-
2027	\$	-
2028	\$	-
	\$	4,400,000.00
Impact to Future Operating Budget (Y/N)	FTE Needed (Y/N	)
Yes	No	

Project ID: Project Title:	028 System-wide ITS SUE Investigations	Budget Fiscal Year (FY): Roadway Impacted:	М	
Fund: Department:	General Engineering	Total Project Cost:	\$	2,760,000.00
Description:	Includes 183A, MoPac Express, 290 Toll, 183 Toll, SH 71 Toll location every 200'.	, and 45SW: Level B SUE f	or all I	TS, with Level A potholes to confirm

# Strategic Plan Alignment: Stewardship, Reliability

Year (FY)		Forecast
2024	\$	-
2025	\$	2,760,000.00
2026	\$	-
2027	\$	-
2028	\$	-
	\$	2,760,000.00
Impact to Future Operating Budget (Y/N)	FTE Needed (Y	/N)
No	No	



### Strategic Plan Alignment: Safety, Reliability

Year (FY)		Forecast
2024	\$	35,000.00
2025	\$	-
2026	\$	-
2027	\$	-
2028	\$	-
	\$	35,000.00
Impact to Future Operating Budget (Y/N)	FTE Needed (Y/N)	
Yes	No	

Project ID: Project Title:	030 183A Added Capacity (Construction)	Budget Fiscal Year (FY) Roadway Impacted:	: 2027-2029 SYSTEM
Fund: Department:	Project Engineering	Total Project Cost:	\$ 142,000,000.00
Description:	183A additional lane in each direction from RM	1431 to Lakeline Mall Drive	

Strategic Plan Alignment: Safety, Reliability, Stewardship

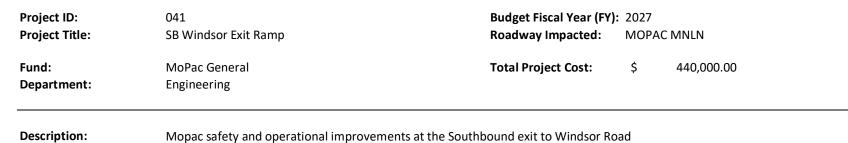
Year (FY)		Forecast
2024	\$	-
2025	\$	-
2026	\$	-
2027	\$	47,249,800.00
2028	\$	62,999,733.33
	\$	110,249,533.33
Impact to Future Operating Budget (Y/N)	FTE Neede	d (Y/N)
Yes	No	

Project ID: Project Title:	031 Barton Skyway Development + Construction	Budget Fiscal Year (FY): Roadway Impacted:	202 SYST	
Fund: Department:	General Engineering	Total Project Cost:	\$	10,107,058.93

**Description:** SB MoPac widening for an auxiliary lane and ramp merge lane between Barton Skyway and Loop 360


# Strategic Plan Alignment: Safety, Reliability, Stewardship

Year (FY)		Forecast
2024	\$	5,300,000.00
2025	\$	-
2026	\$	-
2027	\$	-
2028	\$	-
	\$	5,300,000.00
Impact to Future Operating Budget (Y/N)	FTE Needed (Y/N)	
No	No	



### Strategic Plan Alignment: Safety, Reliability

Year (FY)		Forecast
2024	\$	-
2025	\$	-
2026	\$	-
2027	\$	440,000.00
2028	\$	-
	\$	440,000.00
Impact to Future Operating Budget (Y/N)	FTE Needed (Y/N)	
No	No	



Description: 45SW addition of a Westbound to Eastbound U-Turn at Escarpment Blvd

### Strategic Plan Alignment: Safety, Reliability

Year (FY)		Forecast
2024	\$	-
2025	\$	1,120,000.00
2026	\$	-
2027	\$	-
2028	\$	-
	\$	1,120,000.00
Impact to Future Operating Budget (Y/N)	FTE Needed (	Y/N)
No	No	

Project ID:	043	Budget Fiscal Year (FY)	: 202	6
Project Title:	MoPac PFC - Flexible Pavement w/Delineator	Roadway Impacted:	MO	PAC MNLN
	Replacement			
Fund:	MoPac General	Total Project Cost:	\$	11,390,000.00
Department:	Engineering			

**Description:** 1.5" PFC Mill and Inlay & delineator replacement, Parmer Ln to Cesar Chavez St

### Strategic Plan Alignment: Safety, Reliability, Stewardship

Year (FY)		Forecast
2024	\$	-
2025	\$	-
2026	\$	11,390,000.00
2027	\$	-
2028	\$	-
	\$	11,390,000.00
Impact to Future Operating Budget (Y/N)	FTE Needed	I (Y/N)
No	No	

Project ID: Project Title:		Budget Fiscal Year (FY): Roadway Impacted:	2026-2030 MOPAC ML S
Fund: Department:	Project Engineering	Total Project Cost:	\$ 1,000,000,000.00
<b>D</b>			

**Description:** 2 Express Lanes in each direction from Cesar Chavez St. to Slaughter Ln.

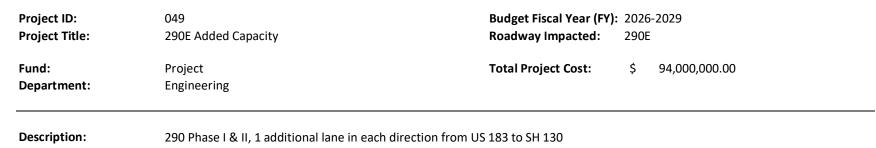
### Strategic Plan Alignment: Safety, Reliability

Year (FY)		Forecast
2024	\$	-
2025	\$	-
2026	\$	195,200,000.00
2027	\$	195,200,000.00
2028	\$	195,200,000.00
	\$	585,600,000.00
Impact to Future Operating Budget (Y/N)	FTE Neede	d (Y/N)
Yes	Yes	

Project ID: Project Title:	048 290E PH IV (Construction - Full Build)	Budget Fiscal Year (FY) Roadway Impacted:	: 2028-2033 290E PH IV
Fund: Department:	Project Engineering	Total Project Cost:	\$ 1,500,000,000.00
Description:	3 Tolled Lane and 3 GP lanes in each direction fro	om SH 130 to SH 95	

Strategic Plan Alignment: Safety, Reliability, Collaboration

Year (FY)		Forecast
2024	\$	-
2025	\$	-
2026	\$	-
2027	\$	-
2028	\$	250,000,000.00
	\$	250,000,000.00
Impact to Future Operating Budget (Y/N)	FTE Neede	d (Y/N)
Yes	Yes	



Strategic Plan Alignment: Safety, Reliability, Collaboration

Year (FY)		Forecast
2024	\$	-
2025	\$	-
2026	\$	8,367,450.00
2027	\$	8,367,450.00
2028	\$	25,811,500.00
	\$	42,546,400.00
Impact to Future Operating Budget (Y/N)	FTE Needed	1 (Y/N)
Yes	No	

Project ID: Project Title:	058 Slab Stabilization for 290E	Budget Fiscal Year (FY): 2025 Roadway Impacted: 290E	
Fund: Department:	Renewal & Replacement Engineering	Total Project Cost: \$ 2	250,000.00

Description: Slab Stabilization as necessary, locations TBD

Strategic Plan Alignment: Safety, Reliability, Stewardship

Year (FY)		Forecast
2024	\$	-
2025	\$	250,000.00
2026	\$	-
2027	\$	-
2028	\$	-
	\$	250,000.00
Impact to Future Operating Budget (Y/N)	FTE Needed (Y	/N)
No	No	

Project ID: Project Title:	059 Slab Stabilization for 290E	Budget Fiscal Year (FY): 20 Roadway Impacted: 29	025 90E	
Fund: Department:	Renewal & Replacement Engineering	Total Project Cost:	\$	250,000.00

Description: Slab Stabilization as necessary, locations TBD

Strategic Plan Alignment: Safety, Reliability, Stewardship

Year (FY)		Forecast
2024	\$	-
2025	\$	250,000.00
2026	\$	-
2027	\$	-
2028	\$	-
	\$	250,000.00
Impact to Future Operating Budget (Y/N)	FTE Needed (Y	/N)
No	No	

Project ID: Project Title:	060 Slab Stabilization for 290E	Budget Fiscal Year (FY): 2026 Roadway Impacted: 290E
Fund: Department:	Renewal & Replacement Engineering	<b>Total Project Cost:</b> \$ 250,000.00

Description: Slab Stabilization as necessary, locations TBD

Strategic Plan Alignment: Safety, Reliability, Stewardship

Year (FY)		Forecast
2024	\$	-
2025	\$	-
2026	\$	250,000.00
2027	\$	-
2028	\$	-
	\$	250,000.00
Impact to Future Operating Budget (Y/N)	FTE Needed (Y/N)	
No	No	

Project ID: Project Title:	061 Slab Stabilization for 290E	Budget Fiscal Year (FY): 2027 Roadway Impacted: 290E
Fund: Department:	Renewal & Replacement Engineering	<b>Total Project Cost:</b> \$ 250,000.00

Description: Slab Stabilization as necessary, locations TBD

Strategic Plan Alignment: Safety, Reliability, Stewardship

Year (FY)		Forecast
2024	\$	-
2025	\$	-
2026	\$	-
2027	\$	250,000.00
2028	\$	-
	\$	250,000.00
Impact to Future Operating Budget (Y/N)	FTE Needed (Y	/N)
No	No	

Project ID: Project Title:	062 Slab Stabilization for 183N	Budget Fiscal Year (FY): 2027 Roadway Impacted: 183N
Fund: Department:	Renewal & Replacement Engineering	<b>Total Project Cost:</b> \$ 150,000.00

Description: Slab Stabilization as necessary, locations TBD

Strategic Plan Alignment: Safety, Reliability, Stewardship

Year (FY)		Forecast
2024	\$	-
2025	\$	-
2026	\$	-
2027	\$	150,000.00
2028	\$	-
	\$	150,000.00
Impact to Future Operating Budget (Y/N)	FTE Needed (Y	/N)
No	No	

Project ID: Project Title:	065 183A Added Capacity (Design)	Budget Fiscal Year (FY): Roadway Impacted:	2024 SYSTI	
Fund: Department:	General Engineering	Total Project Cost:	\$	27,000,000.00

**Description:** 183A additional lane in each direction from RM 1431 to Lakeline Mall Dr.

Strategic Plan Alignment: Safety, Reliability, Stewardship

Year (FY)		Forecast
2024	\$	8,714,000.00
2025	\$	8,714,000.00
2026	\$	8,714,000.00
2027	\$	858,000.00
2028	\$	-
	\$	27,000,000.00
Impact to Future Operating Budget (Y/N)	FTE Needed	l (Y/N)
Yes	No	

Project ID:	066	Budget Fiscal Year (FY): 2024		
Project Title:	MoPac South (Preliminary Engineering/Procurement)	Roadway Impacted:	MOPA	L ML S
Fund:	General	Total Project Cost:	\$	7,500,000.00
Department:	Engineering			

**Description:** 2 Express Lanes in each direction from Cesar Chavez St. to Slaughter Ln.

#### Strategic Plan Alignment: Safety, Reliability

Year (FY)		Forecast
2024	\$	-
2025	\$	3,750,000.00
2026	\$	3,750,000.00
2027	\$	-
2028	\$	-
	\$	7,500,000.00
Impact to Future Operating Budget (Y/N)	FTE Needed	(Y/N)
No	No	

Project ID:	067	Budget Fiscal Year (FY	): 202	4-2026
Project Title:	290E PH IV (Design - Full Build -	Roadway Impacted:	290	E PH IV
	Schematic/Environmental)			
Fund:	Project	Total Project Cost:	\$	50,000,000.00
Department:	Engineering			

**Description:** 3 Tolled Lane and 3 GP lanes in each direction from SH 130 to SH 95

#### Strategic Plan Alignment: Safety, Reliability, Collaboration

Year (FY)		Forecast
2024	\$	-
2025	\$	16,600,000.00
2026	\$	16,600,000.00
2027	\$	16,800,000.00
2028	\$	-
	\$	50,000,000.00
Impact to Future Operating Budget (Y/N)	FTE Needed	(Y/N)
Yes	Yes	

Project ID: Project Title:	068 MBGF Improvements - Project #2	Budget Fiscal Year (FY): Roadway Impacted:	2024 183A	
Fund: Department:	Renewal & Replacement Engineering	Total Project Cost:	\$	3,000,000.00

Description: 183A Ph. I & II MBGF Upgrades to the remaining tolled lanes and ramps

Strategic Plan Alignment: Safety, Stewardship, Innovation

Year (FY)		Forecast
2024	\$	3,000,000.00
2025	\$	-
2026	\$	-
2027	\$	-
2028	\$	-
	\$	3,000,000.00
Impact to Future Operating Budget (Y/N)	FTE Needed (Y/N)	
No	No	

Project ID: Project Title:		Budget Fiscal Year (FY): Roadway Impacted:	2024 SYSTEM	
Fund: Department:	Renewal & Replacement Engineering	Total Project Cost:	\$	300,000.00

Description: Procurement and implementation of wall monitoring system - System Wide

#### Strategic Plan Alignment: Safety, Stewardship

Year (FY)		Forecast
2024	\$	300,000.00
2025	\$	-
2026	\$	-
2027	\$	-
2028	\$	-
	\$	300,000.00
Impact to Future Operating Budget (Y/N)	FTE Needed (Y/N)	
No	No	

Project ID: Project Title:	070 MoPac PFC Fog Seal and Surface Repair	Budget Fiscal Year (FY): 2024 Roadway Impacted: MOPAC MNLN		
Fund: Department:	MoPac Operating Engineering	Total Project Cost:	\$ 1,800,000.00	
Description:	MoPac EL Fog seal + Repair of 5% of area			

Strategic Plan Alignment: Safety, Reliability, Stewardship

Year (FY)		Forecast
2024	\$	1,800,000.00
2025	\$	-
2026	\$	-
2027	\$	-
2028	\$	-
	\$	1,800,000.00
Impact to Future Operating Budget (Y/N)	FTE Needed (Y/N)	
No	No	



Description: Milling off PFC and replacing with HMA at the 45SW & FM 1626 Intersection

#### Strategic Plan Alignment: Safety, Reliability, Stewardship

Year (FY)		Forecast
2024	\$	1,300,000.00
2025	\$	-
2026	\$	-
2027	\$	-
2028	\$	-
	\$	1,300,000.00
Impact to Future Operating Budget (Y/N)	FTE Needed (Y/N	)
Yes	No	

Fund:Renewal & ReplacementTotal Project Cost:\$ 405,000.00Department:Engineering	Project ID: Project Title:	073 Badger Pond Repair	Budget Fiscal Year (FY): 2 Roadway Impacted:	2024 183A	
		•	Total Project Cost:	\$	405,000.00

**Description:** Repairing pond outfall and replacing sedimentation basin base

# Strategic Plan Alignment: Safety, Stewardship

Year (FY)		Forecast
2024	\$	405,000.00
2025	\$	-
2026	\$	-
2027	\$	-
2028	\$	-
	\$	405,000.00
Impact to Future Operating Budget (Y/N)	FTE Needed (Y/N)	
Yes	No	

Project ID:	074	Budget Fiscal Year (FY):	2024	
Project Title:	290E Maintenance Yard Pond Expansion	Roadway Impacted:	290E	
Fund: Department:	General Engineering	Total Project Cost:	\$	35,000.00

**Description:** Water quality pond expansion related to parking lot expansion at the 290E maintenance yard

#### Strategic Plan Alignment: Stewardship, Reliability

Year (FY)		Forecast
2024	\$	35,000.00
2025	\$	-
2026	\$	-
2027	\$	-
2028	\$	-
	\$	35,000.00
Impact to Future Operating Budget (Y/N)	FTE Needed (Y/N)	
No	No	

Project ID: Project Title:		Budget Fiscal Year (FY): Roadway Impacted:	2024 290E	
Fund: Department:	General Engineering	Total Project Cost:	\$	85,000.00

**Description:** Parking Lot expansion at the 290E maintenance yard

Strategic Plan Alignment: Stewardship, Reliability

Year (FY)		Forecast
2024	\$	85,000.00
2025	\$	-
2026	\$	-
2027	\$	-
2028	\$	-
	\$	85,000.00
Impact to Future Operating Budget (Y/N)	FTE Needed (Y/N)	
No	No	

Project ID:	077	Budget Fiscal Year (FY)	: 2024	
Project Title:	CTB Delineator - 100' Spacing, 290@183, 290@130, 183@71, 71@130, 45SW@MoPac	Roadway Impacted:	SYSTEM	
Fund:	Renewal & Replacement	Total Project Cost:	\$	62,700.00
Department:	Engineering			

**Description:** Replacement of Concrete Traffic Barrier (CTB) Delineators

#### Strategic Plan Alignment: Safety, Stewardship

Year (FY)		Forecast
2024	\$	62,700.00
2025	\$	-
2026	\$	-
2027	\$	-
2028	\$	-
	\$	62,700.00
Impact to Future Operating Budget (Y/N)	FTE Needed (Y/N)	
No	No	

Project ID:	078	Budget Fiscal Year (FY): 2024			
Project Title:	CTB Delineator - 100' Spacing, MoPac EL, South of FM 2222	Roadway Impacted:	MOPAC N	INLN	
Fund:	MoPac General	Total Project Cost:	\$	32,350.00	
Department:	Engineering				

**Description:** Replacement of Concrete Traffic Barrier (CTB) Delineators

#### Strategic Plan Alignment: Safety, Stewardship

Year (FY)		Forecast
2024	\$	32,350.00
2025	\$	-
2026	\$	-
2027	\$	-
2028	\$	-
	\$	32,350.00
Impact to Future Operating Budget (Y/N)	FTE Needed (Y/N)	
No	No	

Project ID:	079	Budget Fiscal Year (FY): 2024		
Project Title:	CTB Delineator - 100' Spacing, MoPac EL, North of FM 2222	Roadway Impacted:	MOPAC N	1NLN
Fund:	MoPac General	Total Project Cost:	\$	37,150.00
Department:	Engineering			

**Description:** Replacement of Concrete Traffic Barrier (CTB) Delineators

#### Strategic Plan Alignment: Safety, Stewardship


Year (FY)		Forecast
2024	\$	37,150.00
2025	\$	-
2026	\$	-
2027	\$	-
2028	\$	-
	\$	37,150.00
Impact to Future Operating Budget (Y/N)	FTE Needed (Y/N)	
Yes	No	

Project ID: Project Title:	080 CTB Delineator - 100' Spacing, 45SW	Budget Fiscal Year (FY): Roadway Impacted:	2024 45SW	
Fund: Department:	Renewal & Replacement Engineering	Total Project Cost:	\$	15,200.00

**Description:** Replacement of Concrete Traffic Barrier (CTB) Delineators

# Strategic Plan Alignment: Safety, Stewardship

Year (FY)		Forecast
2024	\$	15,200.00
2025	\$	-
2026	\$	-
2027	\$	-
2028	\$	-
	\$	15,200.00
Impact to Future Operating Budget (Y/N)	FTE Needed (Y/N)	
No	No	



# Strategic Plan Alignment: Safety, Reliability, Stewardship

Year (FY)		Forecast
2024	\$	-
2025	\$	5,000,000.00
2026	\$	5,000,000.00
2027	\$	5,000,000.00
2028	\$	5,000,000.00
	\$	20,000,000.00
Impact to Future Operating Budget (Y/N)	FTE Needed	l (Y/N)
Yes	No	_



CENTRAL TEXAS REGIONAL **MOBILITY AUTHORITY** 

3300 N IH-35, Suite 300 Austin, TX 78705